Standard Sling Shapes



Shapes

Fastfit Sling (Padded Legs)

Universal Deluxe Sling

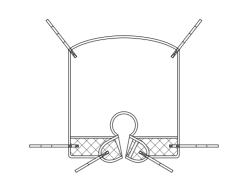
Product Codes - Poly: S4A, Mesh: S4B

Product Codes - Poly: S2A, Mesh: S2B



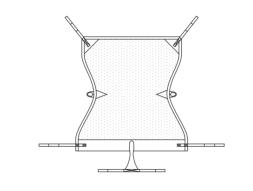
Fastfit Deluxe Sling

Product Codes - Poly: S3A, Mesh: S3B



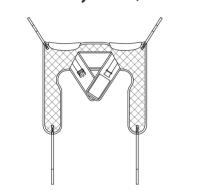
Recline Sling

Product Codes - Superfine Plus F15



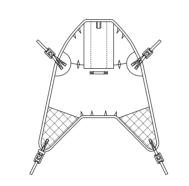
Product Codes - Poly: ST2A, Mesh: ST2B

Dress/Toileting Sling (Padded Roll)



High Easy Sling (Clip)

Product Codes - Poly: HYA, Mesh: HYB

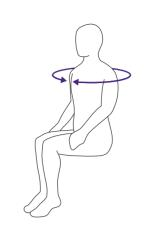


Measuring

Shoulder Circumference

Measure this area for:

Fastfit Fastfit Deluxe High Easy Recline Universal Deluxe



C7 to Base of Spine

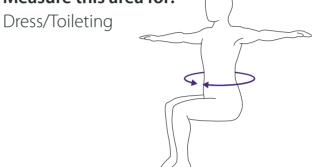
Measure this area for:

Fastfit Fastfit Deluxe Universal Deluxe



Waist Circumference

Measure this area for:



Under Arm

Measure this area for:

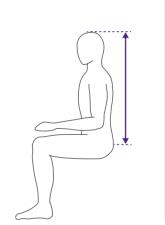
Dress/Toileting



Top of Head to Base of Spine

Measure this area for:

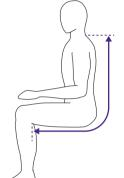
High Easy



C7 to Base of Spine Under Buttock to Back of Knee

Measure this area for:

Recline



Training Notes



Fastfit

Optional Extras: Head Support, Hip Tapes, Chest/Waist Support

- Full body supportive sling
- Divided padded leg sections • Ideal for general transfers
- Small aperture for hygiene purposes
- Colour coded loops

Fastfit Deluxe

Optional Extras: Head Support, Hip Tapes, Chest/Waist Support

- Full body supportive sling
- Padded leg sections offer full femur support
- Good support to the thigh and hip areas with an outside leg pickup

- Small aperture for hygiene purposes
- Colour coded loops
- Can be used for long limb amputations (knee or below).

Universal Deluxe

Optional Extras: Head Support, Hip Tapes, Chest/Waist Support

- Full body supportive sling
- Angled padded leg sections offer full femur and hip support
- Ideal for general transfers • Small aperture for hygiene purposes

Colour coded tapes

Recline

Optional Extras: Head Support, Hip Tapes, Chest/Waist Support

- Designed to provide closed leg full-body support on transfer
- Pommel strap for additional comfort and safety
- To be applied in a supine position
- Soft binding as standard
- - Once the patient has been transferred, this sling can be left in-situ, subject to an
 - Fitted coloured loop tapes as standard

Dress/Toileting

Optional Extras: Head Support

- Easy to apply padded sling
- Underarm padded roll supplied for comfort

High Easy

Optional Extras: Chest/Waist Support

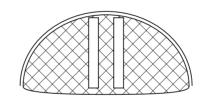
- appropriate risk assessment

 - Built in waist support with clunk-click fastening
 - Good access for hygiene purposes

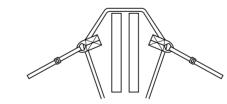
- Full body sling with head support
- Divided padded leg sections • Removable head support stiffeners
- Ideal for general transfers
- Small aperture for hygiene purposes
- Universal clip fixings

Variants and Extras

Arched Head Support



Toileting Head Support



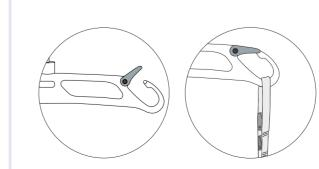
Towelling Neck Roll



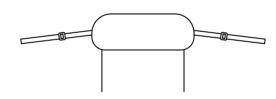
Colour Coded Silva-Safety Slot®



Hoist Spreader Bar, Loop Fixing

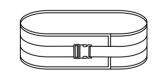


Roll Down Head Support



Chest/Waist Supports

(Clunk-click buckle may not always be included)





Hip Tapes



Colour Coded Loop Tapes



Hoist Spreader Bar, Clip Fixing

(High Easy Sling ONLY)



